

RoHS COMPLIANT

mDIN8-F-BO-V2A

1. Description:

mDIN8-F-BO-V2A is a simple mini Din 8 Female socket breakout board. It brings all 8 pins of a mini Din 8 Female socket to screw terminal blocks or headers for easy testing, prototyping and breadboard connection. For breadboard connections, user can use the 8pin header on the bottom for a sideways connection. User can also use the two 4pin headers on both sides of the breakout board to connect to the front end of the breadboard for a steady connection.

2. Features:

- All 8 pins of a mini Din 8 Female socket brought out to headers or screw terminal blocks
- Various connecting method chosen by users.
- 2 mounting holes with 2mm diameter hole size
- 1.0"(25.4mm)X0.8"(20.32mm) board dimensions

3. Parts:

- 1) 1pc X mDIN8-F-BO-V2A PCB
- 2) 1pc X mini Din 8 Female socket
- 3) 2pc X 4pin 0.1"(2.54mm) spacing terminal block
- 4) 1pc X 8pin 0.1"(2.54mm) header






Figure 1: Parts inside the kit (Note: the module is not assembled, user can decide which connector to use on the module.)




Figure 2: Example of connecting the mDIN8-F-BO-V2A on breadboard








Figure 3: mDIN8-F-BO-V2A Various connections




Figure 4: Solid Mounting on prototype PCB

Related products from eLabGuy:

